

# Gardening the Wiki, Growing the Web

Paul Joseph, UBC Library Julie Mitchell, UBC Library Will Engle, UBC CTLT



# Do you deliver library web content to non-library websites?



# What is the frequency of your content updates? Who is responsible?



# Do you know what a wiki is and what it means?

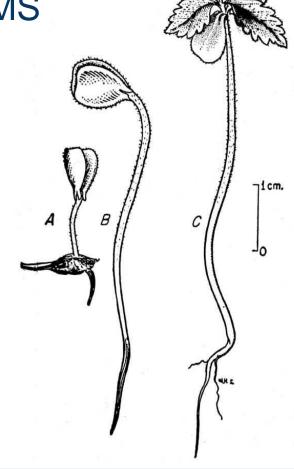


### **Outline**

Overview & origins of the UBC Wiki / UBC CMS

**UBC** Wiki / UBC CMS in action

Facilitating buy-in and collaboration



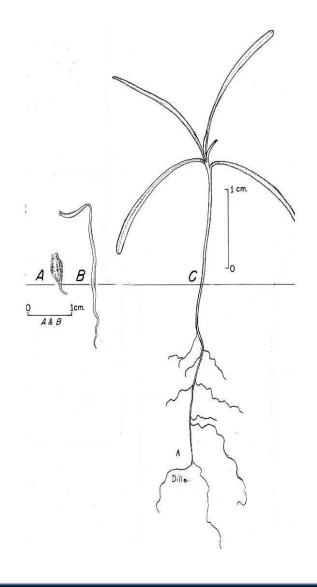


# **Overview and Origins**

The Community Garden

Planting the Seeds

Germination

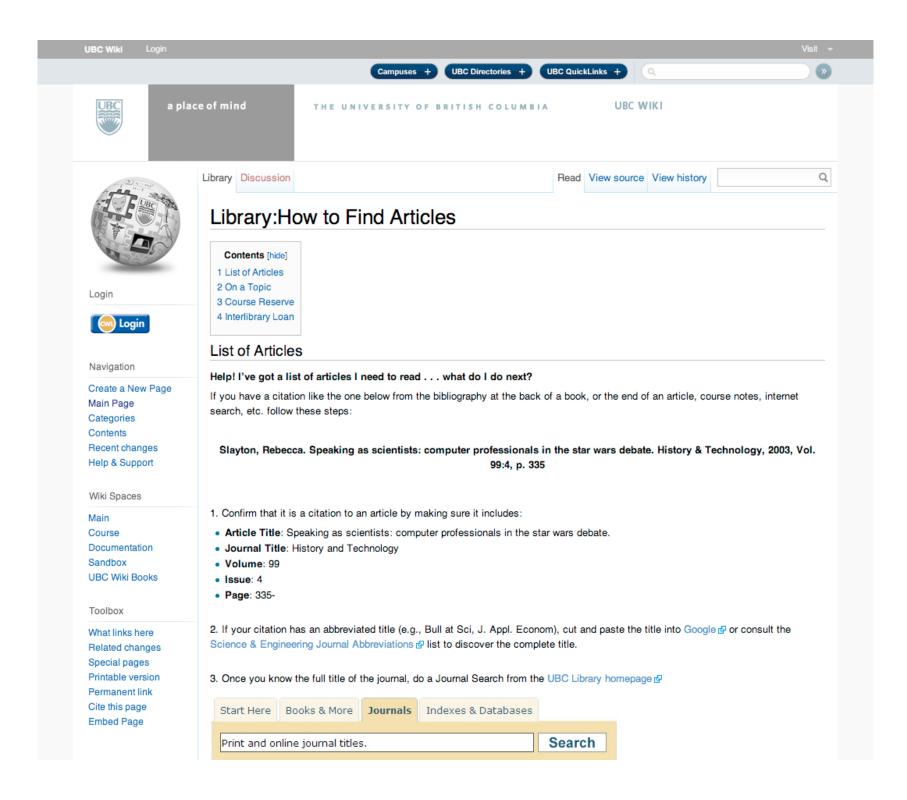






**How To Find Articles: UBC Wiki** 





**How To Find Articles: Library** 



**How To Find Articles: Learning Commons** 



HOME

**ABOUT US** 

WHAT WE OFFER

STUDENT TOOLKITS

**ENHANCE YOUR** DEGREE

SECRETS FOR STUDENTS

**CONNECT WITH US** 

### How to Find Articles

List of Articles On a Topic

Course Reserve

Interlibrary Loan

#### List of Articles

Help! I've got a list of articles I need to read . . . what do I do next?

If you have a citation like the one below from the bibliography at the back of a book, or the end of an article, course notes, internet search, etc. follow these steps:

Slayton, Rebecca. Speaking as scientists: computer professionals in the star wars debate. History & Technology, 2003, Vol. 99:4, p. 335

- 1. Confirm that it is a citation to an article by making sure it includes:
- . Article Title: Speaking as scientists: computer professionals in the star wars debate.
- · Journal Title: History and Technology
- Volume: 99
- Issue: 4
- Page: 335-
- 2. If your citation has an abbreviated title (e.g., Bull at Sci, J. Appl. Econom), cut and paste the title into Google or consult the Science & Engineering Journal Abbreviations list to discover the complete title.
- 3. Once you know the full title of the journal, do a Journal Search from the UBC Library homepage

Start Here Books & More Journals Indexes & Databases

Print and online journal titles.

Search

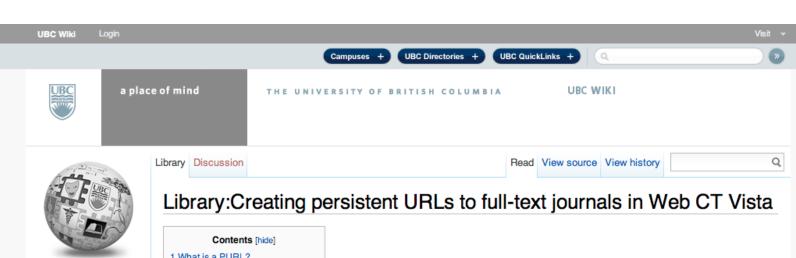
### AskAway

AskAway is service that connects you to a live librarian that can help you find sources and direct your research. Help is just a click away!



Persistent URL: UBC Wiki





Login



Navigation

Create a New Page Main Page Categories Contents Recent changes Help & Support

Wiki Spaces

Main Course Documentation Sandbox **UBC Wiki Books** 

Toolbox

What links here Related changes Special pages Printable version Permanent link Cite this page Embed Page

1 What is a PURL?

1.1 Why should I use a PURL?

2 Off Campus and EZ Proxy

3 Finding PURLS

3.1 Another Example

3.2 PURLS for ebooks

3.3 Linking to the Catalogue

4 More Information

#### What is a PURL?

PURLS, or Persistent URLS, are links to specific web pages that remain stable over time. Many people don't know that some urls are "session-based" and only work for the duration of your search session. If you try to access a session-based url after you log-off, navigate away from the page and/or several hours later you will get an error message instead of the page you were expecting.



Dance of the Water Pearls by Mara from Flickr R

#### Why should I use a PURL?

Many people would prefer to upload the full-text of an article directly into their online course. That's understandable - to do so is a quick and technically simple process. Unfortunately, doing so may be illegal. To quote from the UBC Library Copyright information page ₽:

"Owners of copyright are the only ones allowed to copy their works or give permission to others to copy their works."

This means that you are not permitted to digitize and upload full-text articles to your webct vista courses unless you have the rights to the copyright. This is true even if the article comes from a

journal that is licensed for use by UBC students, faculty and staff - unless the rights holder allows this activity. Before digitizing and/or uploading an article into your online course check the Library's License Information Database of to see the permitted uses for content from our licensed resources (i.e., indexes, databases, e-journals).

- . If a resource indicates that you are not permitted to put its content "in e-reserves" then you will need to provide your students with a persistent link to the article instead.
  - . Note, many journals are purchased as part of a large package and thus, are not searchable by individual title. If the journal you are interested in is not listed in the License Information Database you can contact your subject liaison librarian @ or E-Resources

**Persistent URL: Library** 





a place of mind

THE UNIVERSITY OF BRITISH COLUMBIA

UBC LIBRARY

SEARCH COLLECTIONS

HELP

BRANCHES

Ask Us!

» Help » Help for You » Faculty and Instructors » Creating Persistent URLs

### **Creating Persistent URLs**

What is a PURL?

Off Campus and EZ Proxy Finding PURLS More Information

SERVICES

#### What is a PURL?

PURLS, or Persistent URLS, are links to specific web pages that remain stable over time. Many people don't know that some urls are "session-based" and only work for the duration of your search session. If you try to access a session-based url after you log-off, navigate away from the page and/or several hours later you will get an error message instead of the page you were expecting.



Dance of the Water Pearls by Mara from Flickr

#### Why should I use a PURL?

Many people would prefer to upload the full-text of an article directly into their online course. That's understandable - to do so is a quick and technically simple process. Unfortunately, doing so may be illegal. To quote from the <u>UBC Library Copyright information</u>

"Owners of copyright are the only ones allowed to copy their works or give permission to others to copy their works."

This means that you are not permitted to digitize and upload full-text articles to your webct vista courses unless you have the rights to the copyright. This is true even if the article comes from a journal that is licensed for use by UBC students, faculty and staff - unless the rights holder allows this activity. Before digitizing and/or uploading an article into your online course check the Library's License Information Database to see the permitted uses for content from our licensed resources (i.e., indexes, databases, e-journals).

- If a resource indicates that you are not permitted to put its content "in e-reserves" then you will need to provide your students with a persistent link to the article instead.
  - · Note, many journals are purchased as part of a large package and thus, are not searchable by individual title. If the journal you are interested in is not listed in the License Information Database you can contact your subject liaison librarian or E-Resources Help for further assistance.

#### Help for You

Undergraduate Students

Graduate Students

Distance Education Students

Faculty

Staff

People with Disabilities

Alumni

Community Users & Visitors

#### Still need help? Search or Browse FAQs

#### Search for keywords in questions and answers

Search tips:

- » Don't use phrases or quotes
- " Keep keywords simple (i.e. asrs, hours, loan period, pay fines, refworks)
- » Results contain all the words you type in

#### Browse all library questions and answers.

#### Select a category for related questions and answers

ASRS (robotic storage) cIRcle (UBC's Information Repository) Citing sources in bibliographies Classes & online tutorials Connecting to the Library web site Copying, printing & scanning Finding & borrowing available items 🔻

Go!

**Persistent URL: Copyright** 



THE UNIVERSITY OF BRITISH COLUMBIA

UBC Directories +

COPYRIGHT

UBC QuickLinks +

ASK US!

» Copyright » Creating persistent URLs to full-text journals in Web CT Vista

### CREATING PERSISTENT URLS TO FULL-TEXT JOURNALS IN WEB CT VISTA

What is a PURL? Off Campus and EZ Proxy Finding PURLS More Information

#### What is a PURL?

PURLS, or Persistent URLS, are links to specific web pages that remain stable over time. Many people don't know that some urls are "session-based" and only work for the duration of your search session. If you try to access a session-based url after you log-off, navigate away from the page and/or several hours later you will get an error message instead of the page you were expecting.



#### Dance of the Water Pearls by Mara from Flickr

#### Why should I use a PURL?

Many people would prefer to upload the full-text of an article directly into their online course. That's understandable - to do so is a quick and technically simple process. Unfortunately, doing so may be illegal. To quote from the UBC Library Copyright information page:

"Owners of copyright are the only ones allowed to copy their works or give permission to others to copy their works."

This means that you are not permitted to digitize and upload full-text articles to your webct vista courses unless you have the rights to the copyright. This is true even if the article comes from a journal that is licensed for use by UBC students, faculty and staff - unless the rights holder allows this activity. Before digitizing and/or uploading an article into your

online course check the Library's License Information Database to see the permitted uses for content from our licensed resources (i.e., indexes, databases, e-journals).

- . If a resource indicates that you are not permitted to put its content "in e-reserves" then you will need to provide your students with a persistent link to the
  - . Note, many journals are purchased as part of a large package and thus, are not searchable by individual title. If the journal you are interested in is not listed in the License Information Database you can contact your  $\underline{\text{subject liaison librarian}}$  or  $\underline{\text{E-Resources Help}}$  for further assistance.
  - . For more information about authors' rights and how to retain them see the Author's Page at Scholarly Communications at UBC.

source: http://wiki.ubc.ca/Library:Creating persistent URLs to full-text journals in Web CT Vista



The University of British Columbia Vancouver Campus 2329 West Mall Vancouver, B.C., Canada V6T 1Z4 Email: ubc-copyright@interchange.ubc.ca The University of British Columbia Okanagan Campus 3333 University Way Kelowna, B.C., Canada V1V 1V7 Tel: 250.807.8000 Email: ctl.ubco@ubc.ca

**Persistent URL: Vista** 



Your location: Home Page > Instructors: Start Here > Creating Links to Readings



#### **CREATING LINKS TO READINGS**

#### CONTENTS

- 1 What is a PURL?
- 1.1 Why should I use a PURL?
- 2 Off Campus and EZ Proxy
- 3 Finding PURLS
- 3.1 Another Example
- 3.2 PURLS for ebooks
- 3.3 Linking to the Catalogue
- 4 More Information

#### WHAT IS A PURL?

PURLS, or Persistent URLS, are links to specific web pages that remain stable over time. Many people don't know that some urls are "session-based" and only work for the duration of your search session. If you try to access a session-based url after you log-off, navigal away from the page and/or several hours later you will get an error message instead of the page you were expecting.



Dance of the Water Pearls by Mara from Flickr

## **Planting the Seeds**



# Planting the Seeds

### **UBC Wiki / UBC CMS Beginnings**

- LEAP (now Learning Commons) website (MovableType)
- Use of RSS feeds on the site
- Migration to WordPress in 2007



# Planting the Seeds

### **Empowering Content Creators**

- Artists not plumbers
  - Removing the technology overhead
- Fulfill teaching and learning needs:
  - Blogs
  - Sites
  - Wikis





### **CTLT Technology Mandate**

- A transformative educational services partner
- Advances innovative approaches



### **Initial Setup/Implementation**

- CTLT (platform, integrations)
- Public Affairs (Common Look and Feel)
- IT (server hosting)

### **UBC** Library comes on board

- Website redesign, migration from static html
- CMS: time, resource and workflow concerns
- Third party solution, scalable, partnership, library context, CWL, CLF



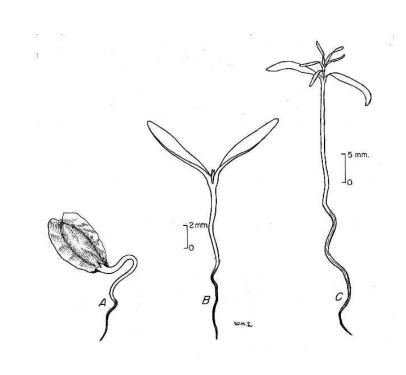
### **UBC CMS & UBC Wiki in Action**

Choosing Your Greenhouse

Care and Maintenance

Organizing and Weeding

**Cross-pollination** 





### **Choosing Your Greenhouse**



# **Choosing Your Greenhouse**

### **Key Ingredients**

- CWL authentication, app based authorization
- CMS/Common look and feel (global templating)
- Open source software
- Committed team



### **Care & Maintenance**



### **Care & Maintenance**

### **Governance & Key Partners**

- Ongoing maintenance (application upgrades):
   CTLT
- Continual Improvement (integration with other web apps, development): CTLT, Library, FSUs
- Sustainable approach



# **Organizing & Weeding**



# Organizing & Weeding

### Wiki Gardening

#### Main

The root of the wiki is open space reserved for articles relating to UBC. It is primarily a community area for knowledge sharing about all aspects of the University.

No prefix

#### Course

Course-based content or activities should go into the Course space. See Using the UBC Wiki for Course Work for more information on how to add pages to this space.

Prefix: Course:

#### Documentation

The Documentation space is provided for documentation, support guides, technical manuals, and other similar content. Here is an example of how it can be used.

Prefix: Documentation:

#### Sandbox

The Sandbox is a place to play, experiment, and to use the UBC Wiki as a personal and collaborative workspace. The Sandbox is your notebook and you can use it how you wish!

Prefix: Sandbox:



a place of mind

THE UNIVERSITY OF BRITISH COLUMBIA

## **Cross-pollination**



# **Cross-pollination**

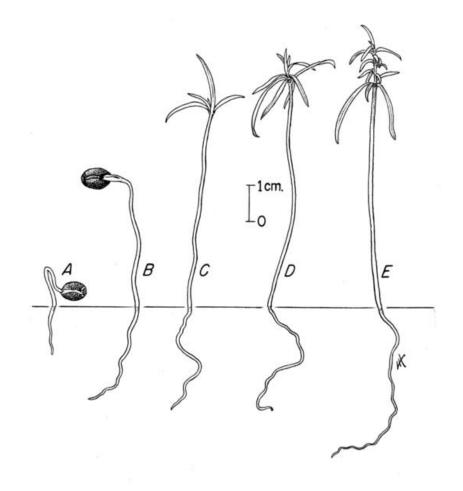
### **Pollinating the Web**

- Contextualize the content to multiple audiences
  - Easy to re-purpose
- Content contribution from multiple authors
- Interoperability between units
- Breaking down roles between writers and editors



# Facilitating Collaboration & Success

Developing a Green Thumb





# **Developing a Green Thumb**



# Developing a Green Thumb

Issue/concern	Wiki solution?	Philosophical shift
Accuracy of content	Watchlists Many hands=light work	Trust in colleagues
Branding	Wiki embed. Consistent content & unique branding	Branding to represent collaboration or debranding
Control & ownership	Philosophical ownership through organization and namespace Watchlists	Shift away from silos Collaboration reduces duplication, which saves \$
Control over destination of content	N/A	Trust in colleagues



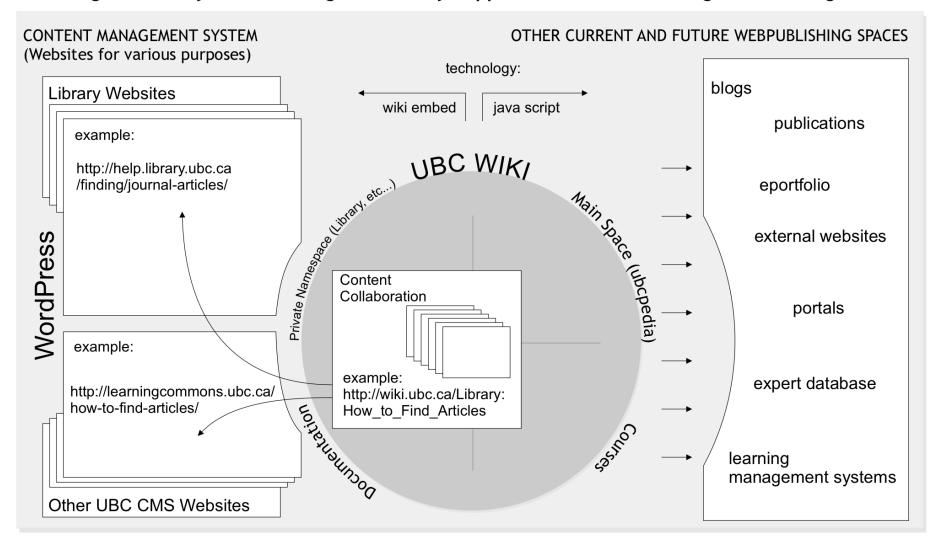
# Developing a Green Thumb

### **A Philosophical Shift**

- How do you get partners to contribute and be involved?
- Relationship building
- Emphasis on reduction in workload and increased accuracy of content



### Unlocking the Library: Transforming UBC Library's approach to content management through UBC Wiki





## **Questions?**

Paul Joseph, Systems Librarian, UBC Library

paul.joseph@ubc.ca

Julie Mitchell, Interim Coordinator, Chapman Learning Commons julie.mitchell@ubc.ca

Will Engle, Wiki Administrator, Centre for Teaching and Learning Technology

will.engle@ubc.ca

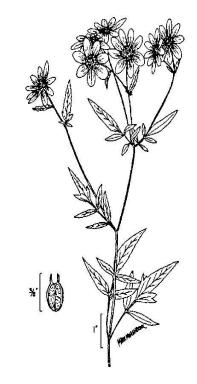


Image attributions: All images from non-copyrighted <u>USDA Plants</u> Image Database



a place of mind

THE UNIVERSITY OF BRITISH COLUMBIA